

# Floor Plans & Specs

MAGARATAIIS COLUEDIOL CILIE

plan to be impressed.

## UN BURNER

### **OUR FACILITY** Niagara Falls Convention Centre

#### State-of-the-Art Design

The design of our world-class venue comes from a desire to meet and exceed contemporary standards. As a LEED (Leadership in Energy and Environmental Design) Silver certified building, Niagara Falls Convention Centre (NFCC) was constructed in a very sustainable manner, making use of both local and recycled construction materials as a way to contribute to the regional economy and reduce the air pollution associated with transportation. Furthermore, its architectural layout was conceived to maximize the rewards of natural light, and this has been achieved by erecting walls with extensive floor-to-ceiling windows. All visible features in our facility, from the lighting fixtures to the interior furnishings, have been inspired by the destination and are meant to encourage connectedness with the surrounding environment.

#### **Sustainable Practices**

Even prior to its construction, NFCC was always intended to be a building that would operate efficiently and sustainably. In order to succeed in being environmentally friendly, our facility has been equipped with advanced technical systems which allow for high performance in water and energy use, waste handling, as well as overall environmental management. Moreover, policies and practices have been put in place to reduce energy consumption, create year-round water savings, and avoid unnecessary waste production.

#### **Rooms & Spaces**

The open and flexible spaces of our 300,000 sq. ft. facility have been designed to accommodate the unique needs of you and your event. No matter the kind of event you are planning whether a convention, trade show, conference, meeting, gala, or reception—it's sure to be the perfect fit for Niagara Falls Convention Centre.

#### For more information, visit fallsconventions.com

NIAGARA FALLS

VED MON OF STR

plan to be impressed.

1.7



#### **Floorplan Legend**

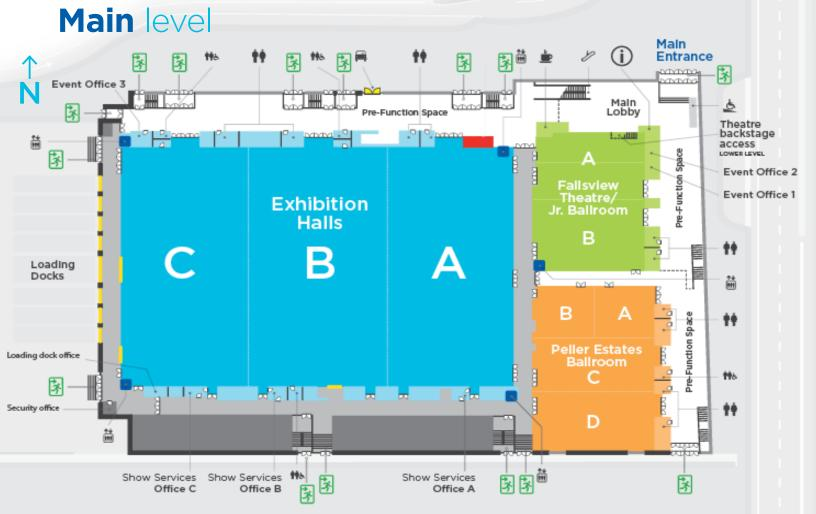
- Information/Box Office
- 🤌 Escalator
- ┢ Café
- 11 Accessible Restroom
- Restrooms
- trevator €
- 🛓 Ramp
- A/V Control Room
- Oversized Access Door



# Main level

plan to be impressed.

## PANGUNUYU



|                         | AREA<br>FT <sup>2</sup> | AREA<br>M <sup>2</sup> | DIMENSIONS<br>FT | CEILING HEIGHT<br>FT | <b>BANQUET</b><br>66" OF 10* | <b>RECEPTION*</b> | THEATRE* | CLASSROOM* | <b>BOOTHS</b><br>10 × 10 | <b>BOOTHS</b><br>8 × 10 |  |
|-------------------------|-------------------------|------------------------|------------------|----------------------|------------------------------|-------------------|----------|------------|--------------------------|-------------------------|--|
| EXHIBITION HALL         | .s                      |                        |                  |                      |                              |                   |          |            |                          |                         |  |
| Halls ABC               | 81,140                  | 7,538                  | 354 x 226        | 30'                  | 4,760                        | 7,000             | 6,400    | 3,804      | 415                      | 530                     |  |
| Hall A                  | 26,975                  | 2,506                  | 118 x 226        | 30'                  | 1,520                        | 2,333             | 2,142    | 1,440      | 147                      | 174                     |  |
| Hall B                  | 27,050                  | 2,513                  | 118 x 226        | 30'                  | 1,530                        | 2,000             | 2,142    | 1,440      | 150                      | 176                     |  |
| Hall C                  | 26,975                  | 2,506                  | 118 x 227        | 30'                  | 1,520                        | 2,333             | 2,142    | 1,440      | 149                      | 176                     |  |
| Pre-Function            | 11,190                  | 1,309                  | 363 x 38         | 14'                  |                              |                   |          |            |                          |                         |  |
| PELLER ESTATES BALLROOM |                         |                        |                  |                      |                              |                   |          |            |                          |                         |  |
| Ballrooms ABCD          | 16,955                  | 1,575                  | 108 x 156        | 23'9"                | 1,080                        | 2,100             | 1,722    | 900        | 84                       | 92                      |  |
| Ballroom A              | 2,750                   | 256                    | 54 x 52          | 23'9"                | 140                          | 350               | 222      | 154        | 15                       | 21                      |  |
| Ballroom B              | 2,750                   | 256                    | 54 x 52          | 23'9"                | 140                          | 350               | 240      | 168        | 15                       | 20                      |  |
| Ballroom C              | 5,740                   | 533                    | 108 x 52         | 23'9"                | 300                          | 700               | 635      | 325        | 36                       | 44                      |  |
| Ballroom D              | 5,635                   | 524                    | 108 x 52         | 23'9"                | 310                          | 700               | 631      | 355        | 34                       | 33                      |  |
| Ballrooms AB            | 5,500                   | 511                    | 108 x 52         | 23'9"                | 320                          | 700               | 555      | 339        | 32                       | 31                      |  |
| Ballrooms ABC           | 11,240                  | 1,044                  | 108 x 104        | 23'9"                | 700                          | 1,400             | 1,027    | 572        | 57                       | 67                      |  |
| Ballrooms CD            | 11,375                  | 1,057                  | 108 x 104        | 23'9"                | 710                          | 1,400             | 1,132    | 587        | 58                       | 73                      |  |
| Pre-Function            | 4,498                   | 418                    | 173 x 26         | 14'                  |                              |                   |          |            |                          |                         |  |
| FALLSVIEW THEA          | TRE/JR. BA              | ALLROOM                |                  |                      |                              |                   |          |            |                          |                         |  |
| Theatre                 | 11,136                  | 1,035                  | 96 x 116         | 31'3" (on stage)     | 600                          | 1,028             | 1,028**  | 571        | 43                       | 55                      |  |
| Jr. Ballroom A          | 4,992                   | 464                    | 96 x 52          | 28'3"                | 200                          | 300               | 261      | 220        | 16                       | 20                      |  |
| Jr. Ballroom B          | 6,144                   | 571                    | 96 x 64          | 28'3"                | 320                          | 443               | 595      | 397        | 29                       | 39                      |  |
| Pre-Function            | 4,585                   | 426                    | 131 x 35         | 28'6"                |                              |                   |          |            |                          |                         |  |

\* Information listed are maximum 'guest capacities' and may change based on staging, AV equipment, and F&B stations.

\*\* The Fallsview Theatre is equipped with 1,028 tiered soft seats, which can be retracted to create a Junior Ballroom.



#### **Floorplan Legend**



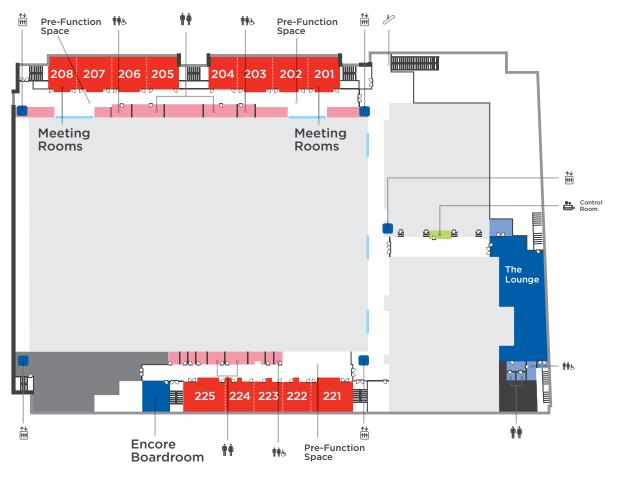


# Second level

plan to be impressed.

### 

## Second level



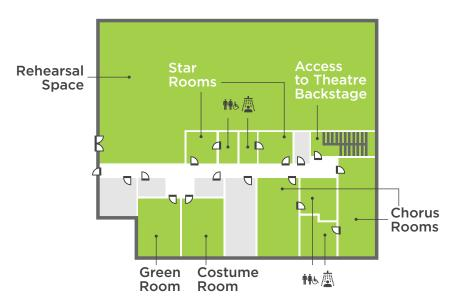
|                      | AREA<br>FT <sup>2</sup> | AREA<br>M <sup>2</sup> | DIMENSIONS<br>FT | CEILING HEIGHT<br>FT | <b>BANQUET</b><br>66" OF 10* | <b>RECEPTION*</b> | THEATRE* | CLASSROOM* | U-SHAPE |
|----------------------|-------------------------|------------------------|------------------|----------------------|------------------------------|-------------------|----------|------------|---------|
| THE LOUNGE           |                         |                        |                  |                      |                              |                   |          |            |         |
| The Lounge           | 4,974                   | 462                    | 46 x 107         | 9'9"                 | 330                          | 380               | 476      | 344        | 64      |
| MEETING ROOMS        |                         |                        |                  |                      |                              |                   |          |            |         |
| Rooms 201-202        | 2,170                   | 202                    | 62 x 35          | 11'9"                | 150                          | 180               | 224      | 137        | 59      |
| Room 201             | 980                     | 91                     | 28 x 35          | 11'9"                | 50                           | 90                | 98       | 66         | 27      |
| Room 202             | 1,155                   | 107                    | 33 x 35          | 11'9"                | 60                           | 90                | 119      | 73         | 33      |
| Room 203             | 1,155                   | 107                    | 33 x 35          | 11'9"                | 60                           | 90                | 126      | 73         | 31      |
| Room 204             | 1,120                   | 104                    | 32 x 35          | 11'9"                | 60                           | 90                | 126      | 73         | 31      |
| Room 205             | 1,120                   | 104                    | 32 x 35          | 11'9"                | 60                           | 90                | 126      | 73         | 31      |
| Room 206             | 1,155                   | 107                    | 33 x 35          | 11'9"                | 60                           | 90                | 126      | 73         | 31      |
| Room 207             | 1,155                   | 107                    | 33 x 35          | 11'9"                | 60                           | 90                | 119      | 73         | 33      |
| Room 208             | 980                     | 91                     | 28 x 35          | 11'9"                | 50                           | 90                | 98       | 66         | 27      |
| Room 207-208         | 2,170                   | 202                    | 62 x 35          | 11'9"                | 150                          | 180               | 224      | 137        | 59      |
| 201-202 Pre-Function | 585                     | 54                     | 15 x 39          | 9'                   |                              |                   |          |            |         |
| 207-208 Pre-Function | 585                     | 54                     | 15 x 39          | 9'                   |                              |                   |          |            |         |
| Room 221             | 1,540                   | 143                    | 33 x 44          | 11'9"                | 100                          | 142               | 166      | 96         | 32      |
| Room 222             | 957                     | 89                     | 33 x 29          | 11'9"                | 60                           | 90                | 98       | 60         | 30      |
| Room 223             | 957                     | 89                     | 33 x 29          | 11'9"                | 60                           | 90                | 98       | 60         | 30      |
| Room 224             | 957                     | 89                     | 33 x 29          | 11'9"                | 60                           | 90                | 98       | 60         | 30      |
| Room 225             | 1,540                   | 143                    | 33 x 44          | 11'9"                | 100                          | 142               | 166      | 96         | 32      |
| 221-225 Pre-Function | 1,775                   | 165                    | 23 x 74          | 9                    |                              |                   |          |            |         |

\*Information listed are maximum 'guest capacities' and may change based on staging, AV equipment, and F&B stations.

### 

#### Lower level

Theatre Backstage



#### **DUNN STREET** Parking Niagara Falls Convention Centre offers you and your guests over 800 parking spaces. Parking is conveniently located at the back of our building A-2 and can be easily accessed from intersections at Stanley Avenue and Dunn Street. STANLEY AVENUE EXIT **A1** 24 parking spaces ENTRANCE VISITOR PARKING & LOADING DOCKS **A-1** 17 accessible spaces 3 motorcycle spaces A2 30 parking spaces Α 2 accessible spaces 3 motorcyle spaces 11 bus spaces A-F 570 spaces В West 71 spaces East 62 spaces South 41 spaces С NEST EAST D Ε F

SOUTH