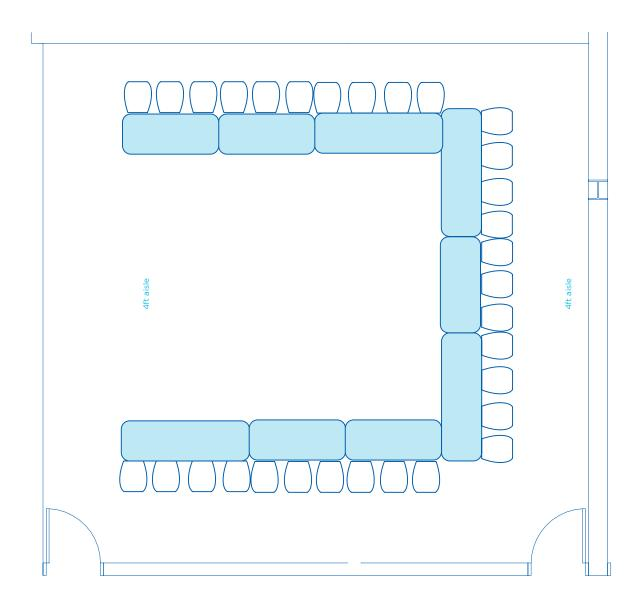


Max U-Shape Style - 31 people

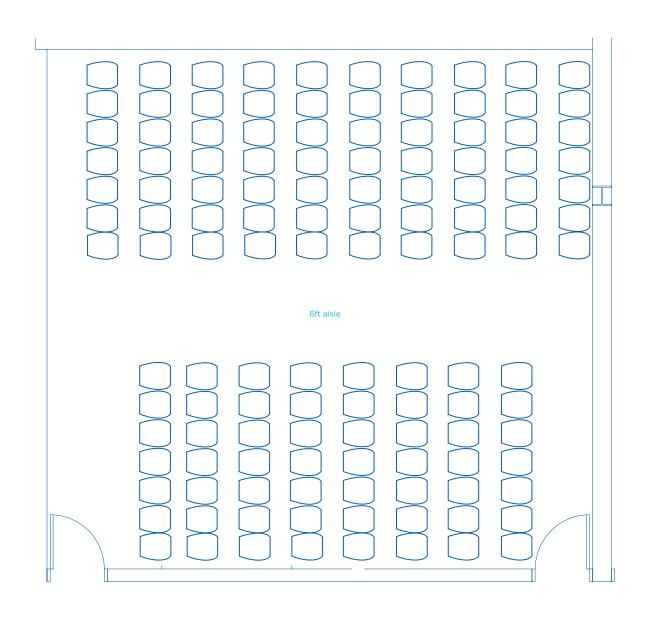


AREA FT ²	AREA M2	DIMENSIONS FT	CEILING HEIGHT	BANQUET 66" OF 10*	RECEPTION*	THEATRE*	CLASSROOM*	U-SHAPE 10 × 10*
1,120	104	32 x 35	11'9"	60	90	126	73	31

^{*}Information listed are maximum 'guest capacities' and may change based on staging, AV equipment, and F&B stations.



Max Theatre Style - 126 people

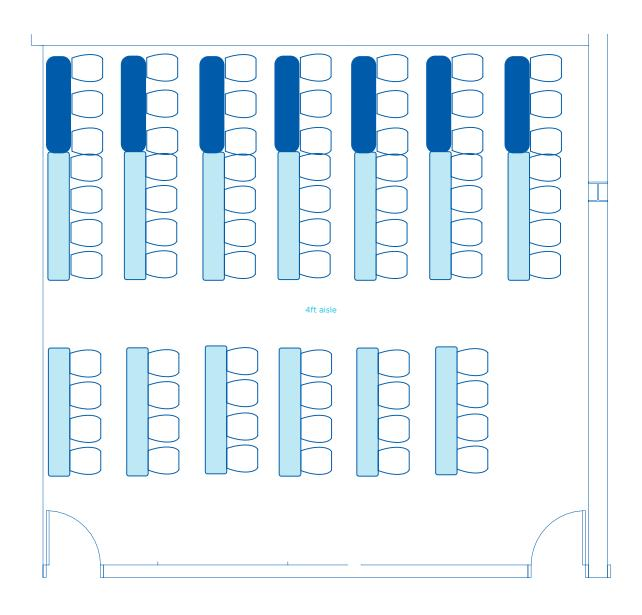


AREA FT ²	AREA M2	DIMENSIONS FT	CEILING HEIGHT FT	BANQUET 66" OF 10*	RECEPTION*	THEATRE*	CLASSROOM*	U-SHAPE 10 × 10*
1,120	104	32 x 35	11'9"	60	90	126	73	31

^{*}Information listed are maximum 'guest capacities' and may change based on staging, AV equipment, and F&B stations.



Max Classroom Style - 73 people




AREA FT ²	AREA M2	DIMENSIONS FT	CEILING HEIGHT	BANQUET 66" OF 10*	RECEPTION*	THEATRE*	CLASSROOM*	U-SHAPE 10 × 10*
1,120	104	32 x 35	11'9"	60	90	126	73	31

^{*}Information listed are maximum 'guest capacities' and may change based on staging, AV equipment, and F&B stations.



Max 66" Rounds of 10 - 60 people



AREA FT ²	AREA M2	DIMENSIONS FT	CEILING HEIGHT FT	BANQUET 66" OF 10*	RECEPTION*	THEATRE*	CLASSROOM*	U-SHAPE 10 × 10*
1,120	104	32 x 35	11'9"	60	90	126	73	31

^{*}Information listed are maximum 'guest capacities' and may change based on staging, AV equipment, and F&B stations.