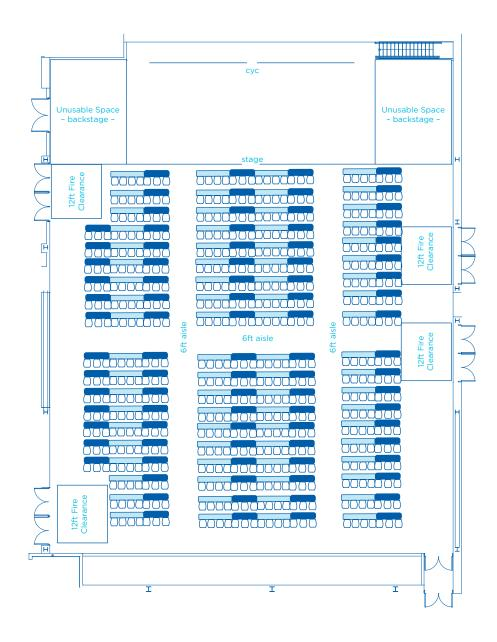


Max Classroom Style - 571 people



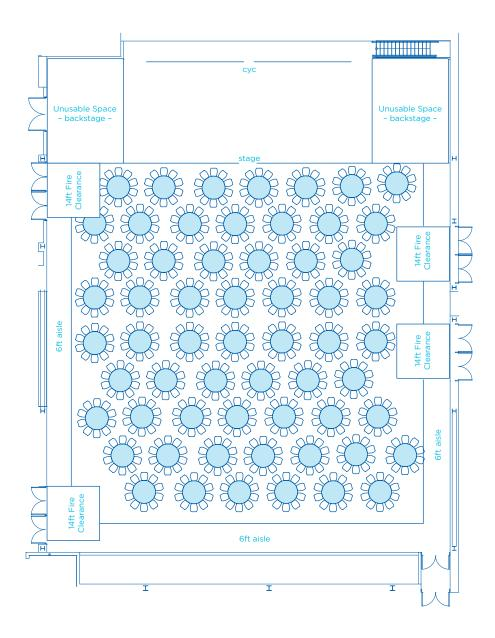
AREA FT ²	AREA M2	DIMENSIONS FT	CEILING HEIGHT	BANQUET 66" OF 10*	RECEPTION*	THEATRE*	CLASSROOM*	BOOTHS 10 × 10*	BOOTHS 8 × 10*
11,136	1,035	96 x 116	31'3" (on stage)	600	1,028	1,028**	571	43	55

* Information listed are maximum 'guest capacities' and may change based on staging, AV equipment, and F&B stations.

** The Fallsview Theatre is equipped with 1,028 tiered soft seats, which can be retracted to create a Junior Ballroom.



Max 66" Rounds of 10 - 600 people



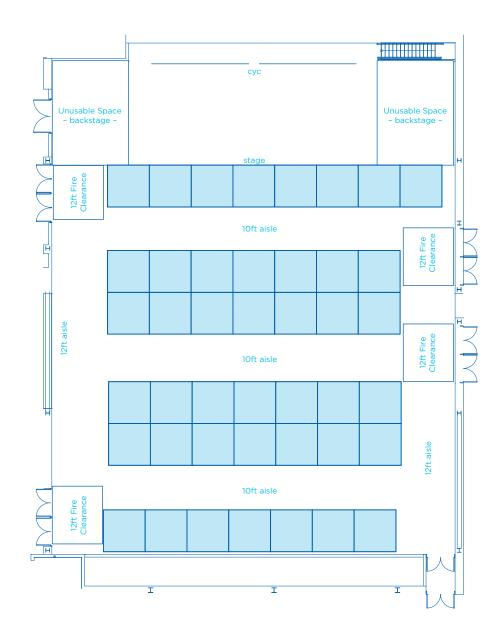
AREA FT ²	AREA M2	DIMENSIONS FT	CEILING HEIGHT	BANQUET 66" OF 10*	RECEPTION*	THEATRE*	CLASSROOM*	BOOTHS 10 × 10*	BOOTHS 8 × 10*
11,136	1,035	96 x 116	31'3" (on stage)	600	1,028	1,028**	571	43	55

* Information listed are maximum 'guest capacities' and may change based on staging, AV equipment, and F&B stations.

** The Fallsview Theatre is equipped with 1,028 tiered soft seats, which can be retracted to create a Junior Ballroom.



Max 10x10 Booths - 43 booths



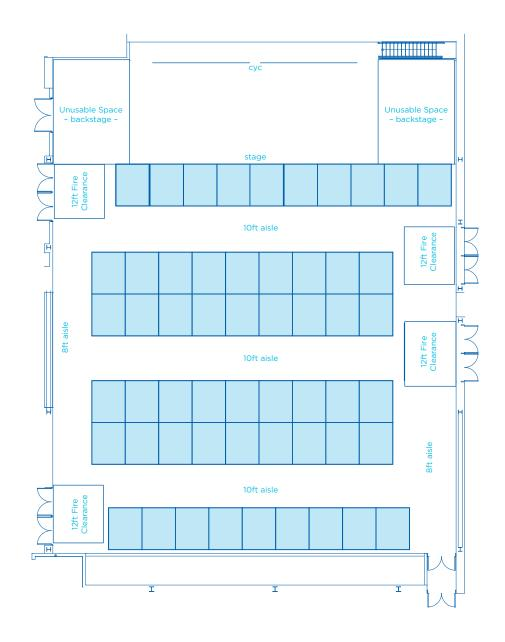
AREA FT ²	AREA M2	DIMENSIONS FT	CEILING HEIGHT	BANQUET 66" OF 10*	RECEPTION*	THEATRE*	CLASSROOM*	BOOTHS 10 × 10*	BOOTHS 8 × 10*
11,136	1,035	96 x 116	31'3" (on stage)	600	1,028	1,028**	571	43	55

* Information listed are maximum 'guest capacities' and may change based on staging, AV equipment, and F&B stations.

** The Fallsview Theatre is equipped with 1,028 tiered soft seats, which can be retracted to create a Junior Ballroom.



Max 8x10 Booths - 55 booths



AREA FT ²	AREA M2	DIMENSIONS FT	CEILING HEIGHT	BANQUET 66" OF 10*	RECEPTION*	THEATRE*	CLASSROOM*	BOOTHS 10 × 10*	BOOTHS 8 × 10*
11,136	1,035	96 x 116	31'3" (on stage)	600	1,028	1,028**	571	43	55

* Information listed are maximum 'guest capacities' and may change based on staging, AV equipment, and F&B stations.

** The Fallsview Theatre is equipped with 1,028 tiered soft seats, which can be retracted to create a Junior Ballroom.