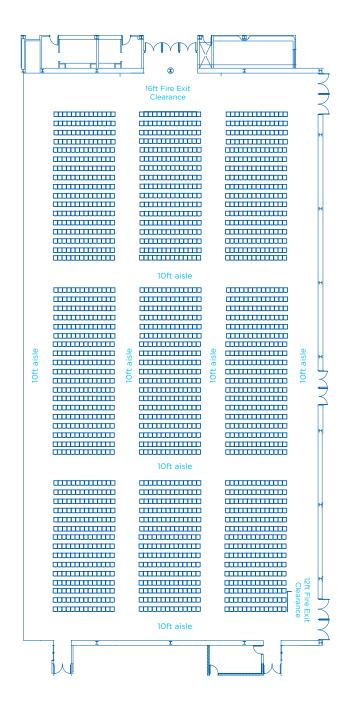


Max Theatre Style - 2142 people




				ı		l	l		l .
AREA	AREA	DIMENSIONS	CEILING HEIGHT	BANQUET	RECEPTION*	THEATRE*	CLASSROOM*	BOOTHS	BOOTHS
FT <sup>2</sup>	M2	FI	FI	66" OF 10*				10 x 10*	8 x 10*
26,975	2,506	118 x 226	30'	1,520	2,333	2,142	1,440	147	174

<sup>\*</sup>Information listed are maximum 'guest capacities' and may change based on staging, AV equipment, and F&B stations.



Max Classroom Style - 1440 people

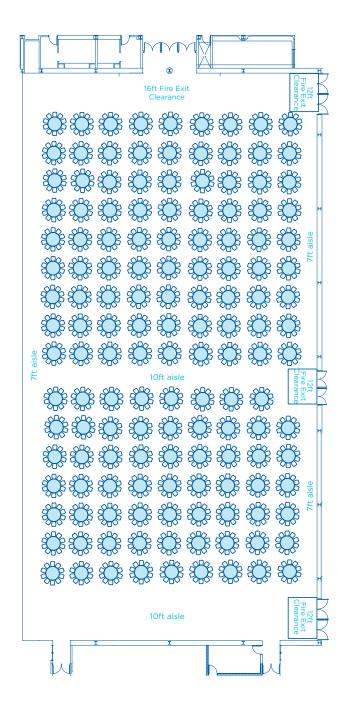


				ı		l	l		l .
AREA	AREA	DIMENSIONS	CEILING HEIGHT	BANQUET	RECEPTION*	THEATRE*	CLASSROOM*	BOOTHS	BOOTHS
FT <sup>2</sup>	M2	FI	FI	66" OF 10*				10 x 10*	8 x 10*
26,975	2,506	118 x 226	30'	1,520	2,333	2,142	1,440	147	174

<sup>\*</sup>Information listed are maximum 'guest capacities' and may change based on staging, AV equipment, and F&B stations.



Max 66" Rounds of 10 - 1520 people



AREA FT <sup>2</sup>	AREA M2	<b>DIMENSIONS</b> FT	CEILING HEIGHT	BANQUET 66" OF 10*	RECEPTION*	THEATRE*	CLASSROOM*	<b>BOOTHS</b> 10 × 10*	<b>BOOTHS</b> 8 x 10*
26,975	2,506	118 x 226	30'	1,520	2,333	2,142	1,440	147	174

\*Information listed are maximum 'guest capacities' and may change based on staging, AV equipment, and F&B stations.



Max 10x10 Booths - 147 booths

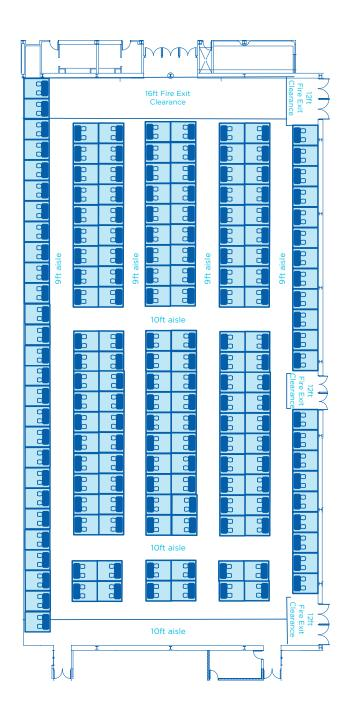


AREA FT <sup>2</sup>	AREA M2	<b>DIMENSIONS</b> FT	CEILING HEIGHT FT	BANQUET 66" OF 10*	RECEPTION*	THEATRE*	CLASSROOM*	<b>BOOTHS</b> 10 × 10*	<b>BOOTHS</b> 8 x 10*
26,975	2,506	118 x 226	30'	1,520	2,333	2,142	1,440	147	174

<sup>\*</sup>Information listed are maximum 'guest capacities' and may change based on staging, AV equipment, and F&B stations.



Max 8x10 Booths - 174 booths



AREA FT <sup>2</sup>	AREA M2	<b>DIMENSIONS</b> FT	CEILING HEIGHT FT	BANQUET 66" OF 10*	RECEPTION*	THEATRE*	CLASSROOM*	<b>BOOTHS</b> 10 × 10*	<b>BOOTHS</b> 8 x 10*
26,975	2,506	118 x 226	30'	1,520	2,333	2,142	1,440	147	174

<sup>\*</sup>Information listed are maximum 'guest capacities' and may change based on staging, AV equipment, and F&B stations.